Unlock the Power of Google Play on Amazon Fire Tablet: A Step-by-Step Guide for Seamless Installation

Are you tired of the limited app selection on your Amazon Fire tablet? Yearning for access to the vast repository of apps available on Google Play? This comprehensive guide will walk you through the simple steps to install Google Play on your Amazon Fire tablet in less than a minute, empowering you with a world of limitless entertainment, productivity, and customization.

Prerequisites:

- 1. An Amazon Fire tablet with Fire OS 5.0 or higher.
- 2. A stable Wi-Fi or cellular data connection.
- 3. A few minutes of your precious time.

Step 1: Enable "Unknown Sources"

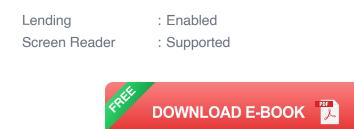
Print length

Your Amazon Fire tablet has a built-in security feature that restricts the installation of apps from sources other than the Amazon Appstore. To bypass this restriction, you need to enable "Unknown Sources" as follows:

: 10 pages



How to Install Google Play on Amazon Fire Tablet - In Less Than a Minute by Çağatay Şanlı ★ ★ ★ ★ ★ 5 out of 5 Language : English File size : 1663 KB Text-to-Speech : Enabled Enhanced typesetting : Enabled



- 1. Swipe down from the top of the screen to access the Quick Settings panel.
- 2. Tap on the "Settings" icon.
- 3. Select "Security & Privacy."
- 4. Toggle the switch next to "Unknown Sources" to the "On" position.
- 5. Confirm your selection by tapping on "OK."

Step 2: Download Google Play Services

Google Play Services is a framework that provides essential services for Google Play apps to function correctly. To install it on your Amazon Fire tablet:

- 1. Open the Silk browser on your tablet.
- 2. Navigate to this website and tap on the "Download APK" button.
- 3. Tap on "OK" to confirm the download.
- 4. Once the download is complete, tap on the notification to open the downloaded file.
- 5. Tap on "Install" and follow the on-screen instructions.

Step 3: Download Google Play Store

Now that you have Google Play Services installed, you can proceed to download the Google Play Store:

- 1. Open the Silk browser again.
- 2. Navigate to this website and tap on the "Download APK" button.
- 3. Tap on "OK" to confirm the download.
- 4. Once the download is complete, tap on the notification to open the downloaded file.
- 5. Tap on "Install" and follow the on-screen instructions.

Step 4: Sign in to Google Play

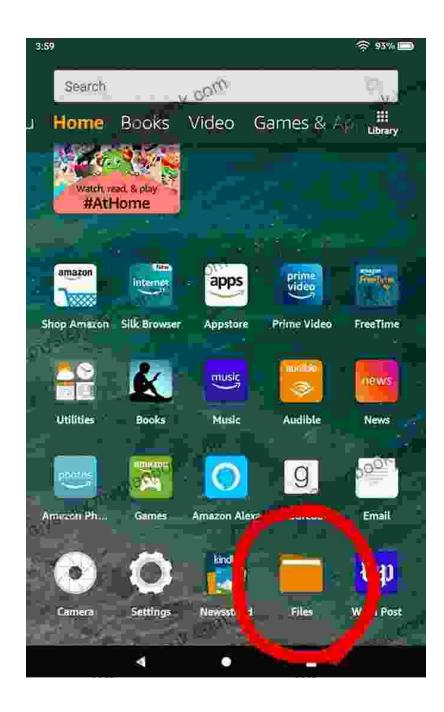
After installing the Google Play Store, you can sign in with your Google account to access all the apps and content available:

- 1. Open the Google Play Store app from your app drawer.
- 2. Tap on "Sign In" and enter your Google account credentials.
- 3. Follow the on-screen instructions to complete the sign-in process.

Step 5: Enjoy the Google Play Experience

Congratulations! You have successfully installed Google Play on your Amazon Fire tablet. You can now explore the vast selection of apps, games, movies, TV shows, and more available on the Google Play Store. Enjoy the freedom to download and install any app you desire, customizing your tablet to meet your unique needs and preferences.

Alt Attribute for Image:



Additional Notes:

- After installing Google Play, you may need to restart your tablet for the changes to take full effect.
- Some apps may require Google Play Services to function properly, so it's essential to install it first.

- Installing apps from unknown sources always carries some risk, so only download apps from trusted sources.
- If you encounter any issues during the installation process, refer to the troubleshooting guide provided by Amazon.

:

Installing Google Play on your Amazon Fire tablet is a breeze, opening up a world of possibilities and enhancing your tablet experience. With the simple steps outlined in this guide, you can empower your tablet with the vast library of apps, entertainment, and productivity tools available on Google Play. Enjoy the freedom to customize your tablet and make it truly your own!



How to Install Google Play on Amazon Fire Tablet - In Less Than a Minute by Çağatay Şanlı


🚖 🚖 🚖 🚖 👌 5 out of 5	
Language	: English
File size	: 1663 KB
Text-to-Speech	: Enabled
Enhanced typesetting : Enabled	
Print length	: 10 pages
Lending	: Enabled
Screen Reader	: Supported





When the Grid Goes Down: Disaster Preparations and Survival Gear for Making Your Own

In today's modern world, we rely heavily on electricity and technology for our daily survival. However, what would happen if the grid were to go down?...



Apollodoros and Pseudo-Apollodoros: Illustrating the Library of Greek Mythology

Greek mythology, a captivating tapestry of tales and legends, has captivated the human imagination for millennia. Among the most...